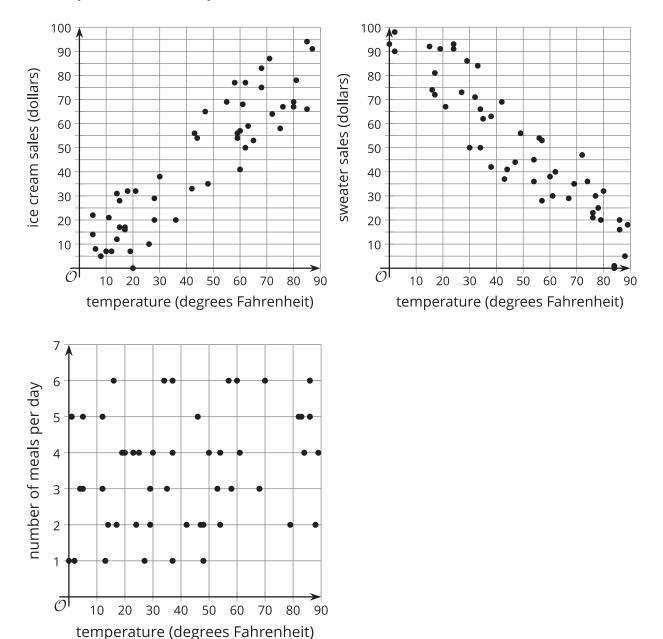
# **Unit 3 Lesson 8: Correlations**

### 1 Notice and Wonder: Correlations (Warm up)

#### **Student Task Statement**

What do you notice? What do you wonder?

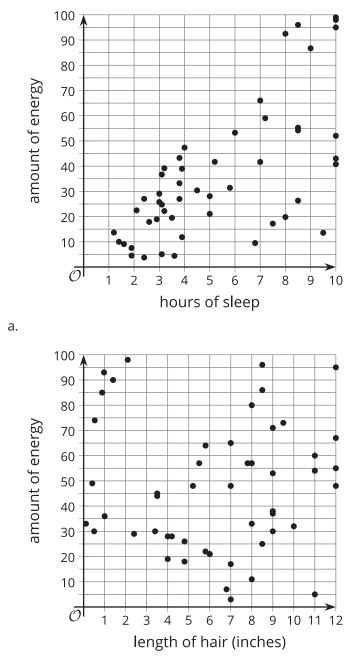


## 2 Variable Relationships

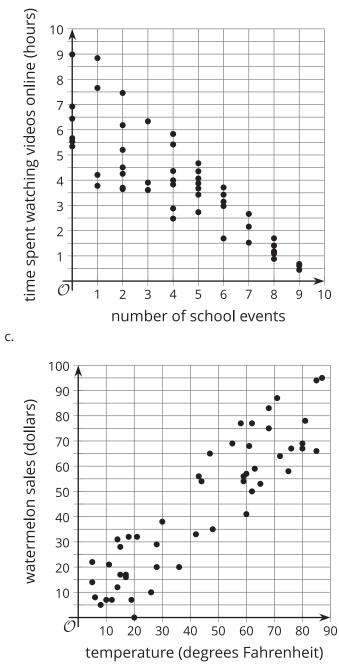
#### Student Task Statement



- 1. For each pair of variables, do you expect there to be a relationship? That is, do you think a change in one variable is accompanied by a change in the other variable? How do you expect the second variable to change if the first variable is increased?
  - a. hours of sleep and energy level
  - b. length of hair and energy level
  - c. number of school events each week and time spent watching videos online each week
  - d. temperature and watermelon sales
- 2. Some data is collected for each pair of variables listed and represented by a scatter plot. For each pair of variables, how do the scatter plots support or contradict your answers from the previous question?







d.

## **3 Card Sort: Correlations**

### Student Task Statement

Your teacher will give you a set of cards. Match each scatter plot with a pair of variables. Be prepared to explain your reasoning.