

Lesson 14: Shapes in Art

• Let's find shapes in art and use shapes to make our own art.

Warm-up: Notice and Wonder: Shapes in Art

What do you notice? What do you wonder?



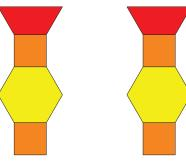




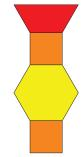
14.3: Centers: Choice Time

Choose a center.


Match Mine



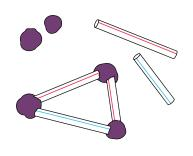
Build Shapes

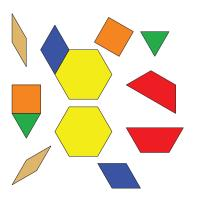


Geoblocks

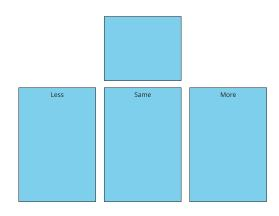


Pattern Blocks





Less, Same, More








Section Summary

Section Summary

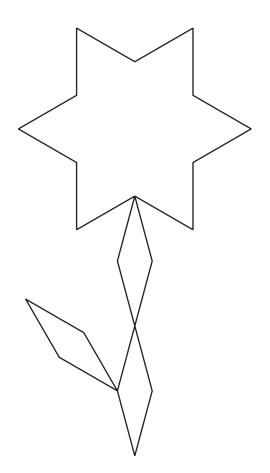
In this section we put shapes together to make larger shapes.

Sometimes we used shapes to make other shapes.



Sometimes we used shapes to make things in the world.

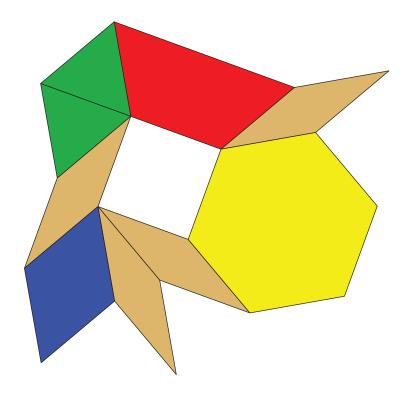








We learned that the same shape can look different when it is moved around.



The shape that is missing is the square but it looks different because it is turned.

We also used words like above, below, beside, and next to to describe where shapes are.

