# Illustrative Mathematics


**Kindergarten Unit 8** Lesson 16 CC BY 2021 Illustrative Mathematics®

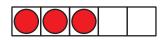
## Unit 8 Lesson 16: Parts to Make 5

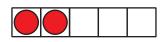
#### WU How Many Do You See: Add and Subtract (Warm up)


Student Task Statement

How many do you see? How do you see them?









#### 1 Revisit Shake and Spill, Cover

Student Task Statement

Put 3, 4, or 5 counters in the cup.

Shake and spill the counters.

Hide some of the counters under the cup.

Figure out how many of the counters are hidden.

Write an expression.

### 2 Missing Value (Optional)

Student Task Statement

Fill in the missing part of each equation.

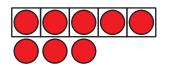
3 = 2	5 – = 4
2+=2	3+=4
5 – = 2	4 – = 4
1 + = 2	2+=4
5 – = 3	1+=5
2+=3	4 + = 5
4 – = 3	5 – = 5
0+=3	3 + = 5

#### 3 Centers: Choice Time

Student Task Statement

Choose a center.

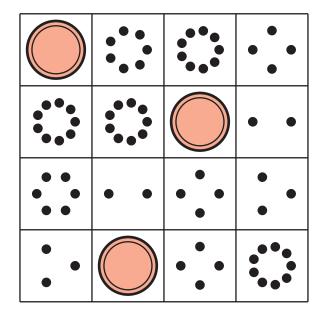
5-frames




Roll and Add

•	••	
• • • •	•••	
	•	•

Bingo





Geoblocks

Find the Value of Expressions

