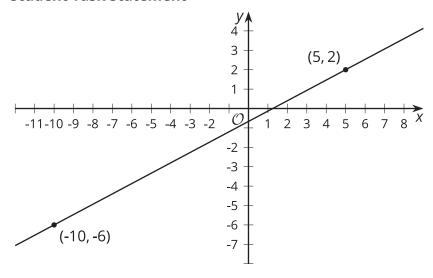
Unit 6 Lesson 9: Equations of Lines

1 Remembering Slope (Warm up)

Student Task Statement

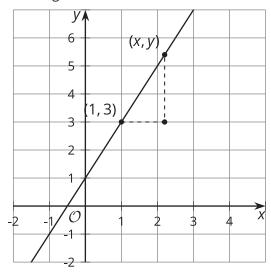


The slope of the line in the image is $\frac{8}{15}$. Explain how you know this is true.

2 Building an Equation for a Line

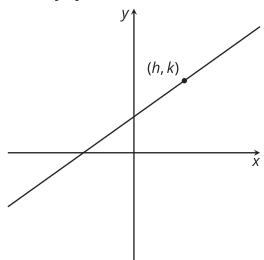
Student Task Statement

1. The image shows a line.



- a. Write an equation that says the slope between the points (1,3) and (x,y) is 2.
- b. Look at this equation: y 3 = 2(x 1)How does it relate to the equation you wrote?
- 2. Here is an equation for another line: $y 7 = \frac{1}{2}(x 5)$
 - a. What point do you know this line passes through?
 - b. What is the slope of this line?
- 3. Next, let's write a general equation that we can use for any line. Suppose we know a line passes through a particular point (h, k).
 - a. Write an equation that says the slope between point (x, y) and (h, k) is m.
 - b. Look at this equation: y k = m(x h). How does it relate to the equation you wrote?

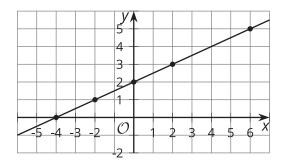
Activity Synthesis



3 Using Point-Slope Form

Student Task Statement

- 1. Write an equation that describes each line.
 - a. the line passing through point (-2, 8) with slope $\frac{4}{5}$
 - b. the line passing through point (0,7) with slope $\mbox{-}\frac{7}{3}$
 - c. the line passing through point $(\frac{1}{2},0)$ with slope -1
 - d. the line in the image



2. Using the structure of the equation, what point do you know each line passes through? What's the line's slope?

a.
$$y - 5 = \frac{3}{2}(x + 4)$$

b.
$$y + 2 = 5x$$

c.
$$y = -2(x - \frac{5}{8})$$

Images for Activity Synthesis

