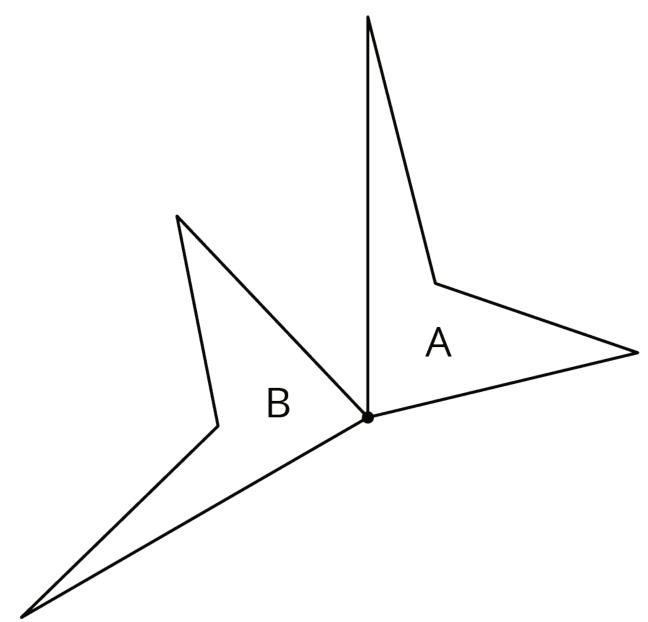
# Unit 1 Lesson 2: Naming the Moves

# 1 A Pair of Quadrilaterals (Warm up)

### Student Task Statement

Quadrilateral A can be rotated into the position of Quadrilateral B.

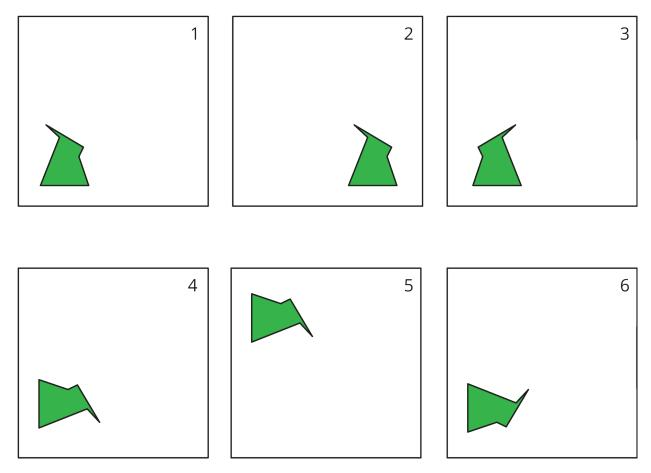


Estimate the angle of rotation.

## 2 How Did You Make That Move?

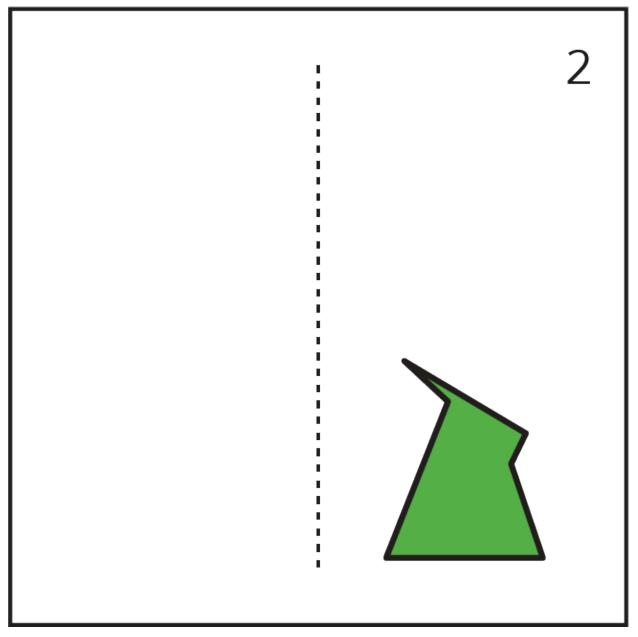
#### Student Task Statement

Here is another set of dance moves.



- 1. Describe each move or say if it is a new move.
  - a. Frame 1 to Frame 2.
  - b. Frame 2 to Frame 3.
  - c. Frame 3 to Frame 4.
  - d. Frame 4 to Frame 5.
  - e. Frame 5 to Frame 6.
- 2. How would you describe the new move?

Activity Synthesis

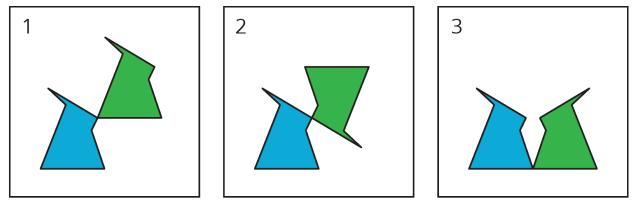


# 3 Card Sort: Move

### Student Task Statement

Your teacher will give you a set of cards. Sort the cards into categories according to the type of move they show. Be prepared to describe each category and why it is different from the others.

### Activity Synthesis



Images for Activity Synthesis

