Unit 3 Lesson 3: Reasoning about Equations with Tape Diagrams

1 Find Equivalent Expressions (Warm up)

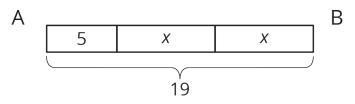
Student Task Statement

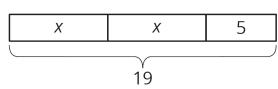
Select **all** the expressions that are **equivalent** to 7(2-3n). Explain how you know each expression you select is equivalent.

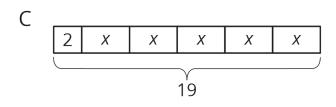
- 1.9 10n
- 2.14 3n
- 3.14 21n
- 4. $(2 3n) \cdot 7$
- 5. $7 \cdot 2 \cdot (-3n)$

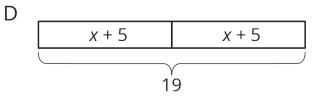
2 Matching Equations to Tape Diagrams

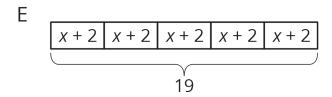
Student Task Statement











- Match each equation to one of the tape diagrams.
 Be prepared to explain how the equation matches the diagram.
- 2. Sort the equations into categories of your choosing. Explain the criteria for each category.

- 2x + 5 = 19
- 2 + 5x = 19
- 2(x + 5) = 19
- 5(x + 2) = 19
- 19 = 5 + 2x
- $(x + 5) \cdot 2 = 19$
- $19 = (x + 2) \cdot 5$
- $19 \div 2 = x + 5$
- 19 2 = 5x

3 Drawing Tape Diagrams to Represent Equations

Student Task Statement

- 114 = 3x + 18
- 114 = 3(y + 18)
- 1. Draw a tape diagram to match each equation.
- 2. Use any method to find values for x and y that make the equations true.